

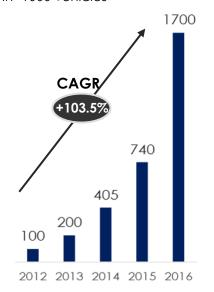
Globally, electric vehicles are gaining rapid consumer adoption

NUMBER OF EV'S IN USE ARE GROWING EXPONENTIALLY

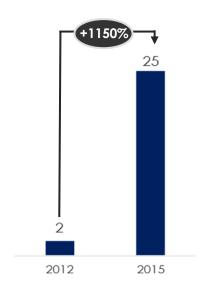
...ALONG WITH NUMBER OF CHARGING STATIONS...

MOSTLY DUE TO STRONG GOVERNMENT SUPPORT

In '1000 vehicles



In '1000 stations



TAX

Tax exemption

Subsidy



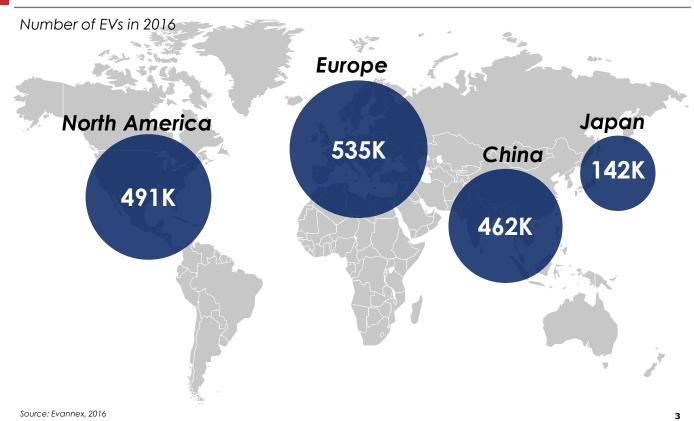


Infrastructure

Regulations

Source: Statista. 2016, International Energy Agency, 2016, and Accenture, 2014

The world has begun to embrace this highly disruptive innovation



The world has begun to embrace this highly disruptive innovation



Both the public and private sectors are promoting EV in Thailand

GOVERNMENT INITIATIVES

PRIVATE INVESTMENTS



Use 200 electric buses and develop charging facilities



Research and develop EV batteries and establish tax incentives and legal regulations related to EV's

PHASE 3: 2021-2036

Have 1.2 million EV's on the roads and 690 charging stations developed







TOYOTA ISUZU

Major Japanese automotive companies intend to **make Thailand their most EV important production base** in Asia

- •Nissan plans to make Thailand its EV export hub
- •Honda plans to make Thailand its R&D center

Source: Royal Thai Government, 2016



EV will become an unavoidable disruption in Thailand's automotive industry

Impact on PTTGC

PTTGC's business units will be impacted by EV trend in Thailand









REFINERY

POLYMER

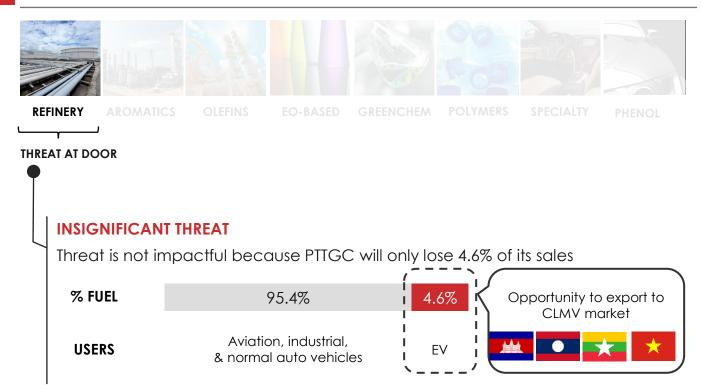
SPECIALTY

PHENOL

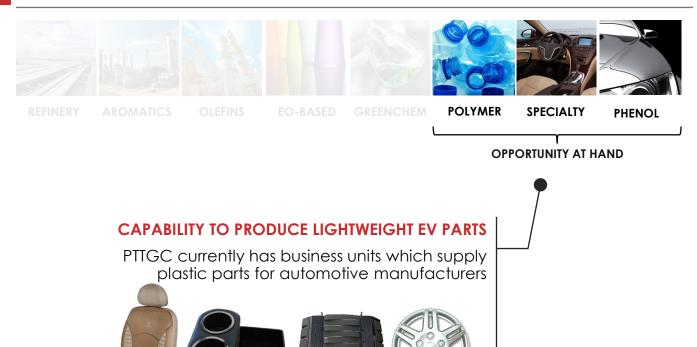
Source: Team Analysis

Source: Team Analysis & Case Material

PTTGC's business units will be impacted by EV trend in Thailand



PTTGC's business units will be impacted by EV trend in Thailand



Source: Team Analysis



The EV trend in Thailand presents more opportunities than threats to PTTGC

Source: Team Analysis

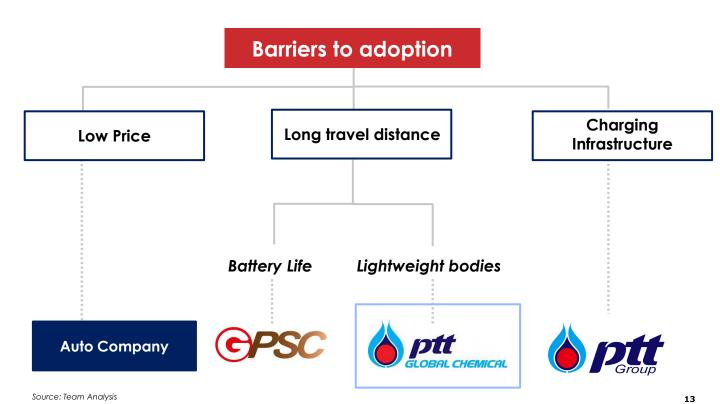
PTTGC's success can be ensured through our 20-year blueprint

GOAL QUESTIONS RECOMMENDATION **IMPACT** How to **GEAR UP** 2.85 Billion achieve Partner with Maintain **THB** lightweight composite position as incremental material? company to Thailand's net profit commercialize **materials** leading petrochemical company while capturing 40% of EV How to **GLIDE AHEAD** growth through parts will be ensure Produce plantthe FV trend produced sustainability based bioplastic to of EV parts from ensure sustainable bioplastic production? supply

11



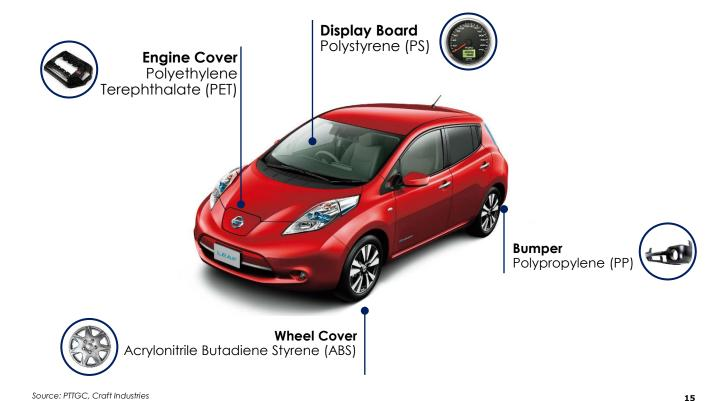
PTTGC has opportunities to capture growth in EV market





PTTGC has opportunities to supply lightweight plastic materials used in EV production

PTTGC can provide raw materials used in EV production



PTTGC must capture knowledge in lightweight plastic

Synthetic Polymer Resin



Raw material to be further converted



Plastic Composite



Combine polymer resin with other chemical to form lightweight composite

Automotive Parts



Mold and dye composite into car parts

EVs



Assemble car parts to form finished EV

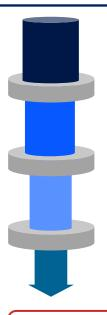
Source: PTIGC Annual Report 2015

PTTGC must partner with CSPH to introduce lightweight plastic

POTENTIAL PARTNERS

- 1 AKSA
 Products to the automotive industry and aftermarket companies
- 2 Continental Structural Plastic
 Lightweight advanced composite materials
- Formosa Plastics Corporation
 Supplier of plastic resins and petrochemicals
- 4 Crosby Composite
 Carbon fiber engineering company supplying customers worldwide

SELECTIVE CRITERIA



Product Portfolio:

R&D and knowhow in lightweight plastic

Company Performance:

Market share and revenue contribution from lightweight plastic

Strategic Alignment:

Parallel vision, mission, and strategic positioning



'Continental Structural
Plastics"

Source: Vision Gain 17

EV production partnership will benefit both PTTGC and CSP

PARTNERSHIP WITH CSPH



WHO

Continental Structural Plastics

Full-service supplier creating lightweight advanced composite materials

WHY

Exceptional R&D

50 patents and 120 materials formulations TCA Ultra Light Technology

VALUE PROPOSITION

Benefit to PTTGC:

- Knowhow in lightweight plastic composite production
- 2 Further integration of value chain
- 3 Capability to capture EV trend

Benefit to CSP:

- 1 New revenue stream
- 2 Access to new market
- 3 Increased global presence

Source: GPSC 18

PTTGC must commercialize products to automotive companies

Synthetic Polymer Resin



Raw material to be further converted



Plastic Composite



Combine polymer resin with other chemical to form lightweight composite

Automotive Parts



Mold and dye composite into car parts

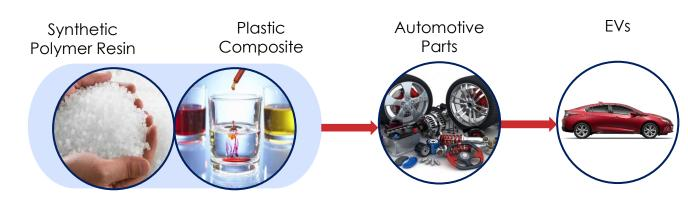
EVs



Assemble car parts to form finished EV

Source: PTTGC Annual Report 2015

PTTGC must commercialize products to automotive companies



Raw material to be further converted

Combine polymer resin with other chemical to form lightweight composite

Mold and dye composite into car parts



Assemble car parts to form finished EV







Decision-making Power

Source: PTTGC Annual Report 2015

PTTGC must capture automotive companies

COMMERCIALIZE TO AUTOMOTIVE COMPANIES

PROSOSED VALUE



Who they are:

- Automotive company with substantial investment in Thailand
- Production in Thailand
- Nissan, Chevrolet, BMW

What they seek for:

- Mass production of EV car
- Wide adoption by end customers
- Enhance eco-friendly image

TCA Ultra Light

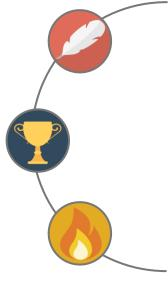
Reduce weight by at least 9 kilograms per vehicles

Enhanced Plastic Performance

Better quality and product feature

Strong Supply Source

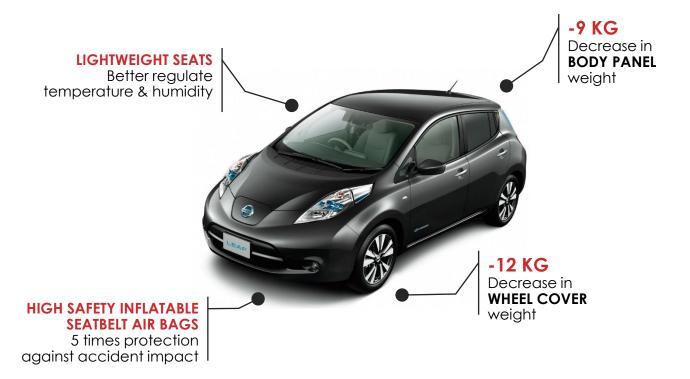
Thailand's largest producer of feed stock used in plastic production



21

Source: Association of European Plastic Manufacturer

Weight of EV will reduce by up to 21 KG with lightweight plastic



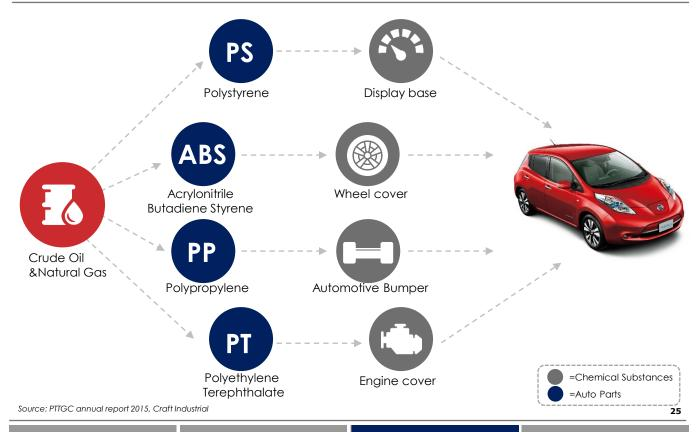
Source: PlasticsEurope, 2014



By partnering with CSP, PTTGC will be able to capture EV trend through commercialization of lightweight plastic



Auto parts still rely heavily on crude oil and natural gas



Where else can PTTGC find a sustainable feedstock for producing EV parts?

There are 2 types of plastic production





BIOPLASTIC



WHAT

Produce plastic using natural materials, which are bio-degradable



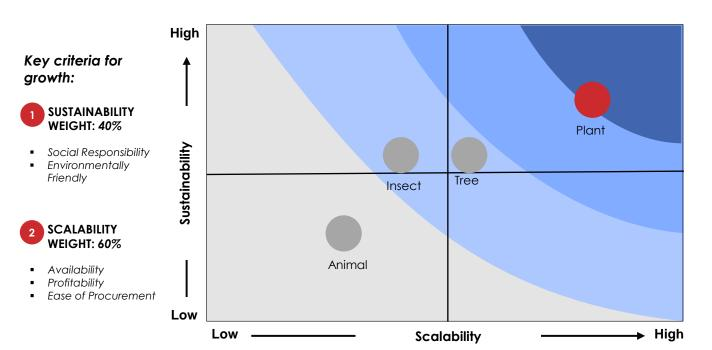






GEAR UP GLIDE AHEAD FINANCIALS

Plant is the most attractive natural plastic raw material



Source: National Institute of Chemistry, Ljubljana 2012

Car parts still rely heavily on crude oil and natural gas

PLANT-BASED BIOPLASTIC



Polybutylene SuccinateWHATTransform plants to PS, which is a initial base for lightweight EV parts

- WHY
 Variety of Benefits
 5-15% Weight Saving
 20% Reduction in CO2 emission
 - Bio-degradable

RAW MATERIAL TYPES



Soybean

- •0.052 million tons/year
- •30 THB/ kg



Cassava

- •31.36 million tons/ year
- •5.60 THB/ kg



Sugar Cane

- •111.95 million tons/year
- •0.97 THB/ kg



Corn

- •5.1 million tons/year
- •7.94 THB/ kg

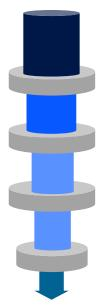
Source: Office of Agricultural Economics 2015

ANALYSIS GEAR UP FINANCIALS GLIDE AHEAD

PTTGC should partner with leading Thai sugar manufacturer

CRITERIA

POTENTIAL PARTNERS



- Production Capacity

 Tons of sugar cane harvest per year
- 2 Strategic Location
 Ease of transport to PTTGC
 plant
- 3 Knowhow
 Expertise in sugar by-product
- 4 Supplier Reliability

 Credit and financial health



กลุ่มบริษัทน้ำตาลไทยรุ่งเรือง THAI ROONG RUANG SUGAR GROUP









WHAT

Partnership to **share knowledge** and **produce bioplastic** from sugar cane

WHY

Partners can commercialize their **byproducts**, and PTTGC can find a **sustainable feedstock** for plastics

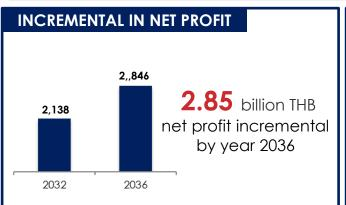
Source: Thai Sugar Miller Corporation 30

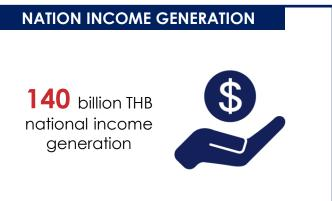


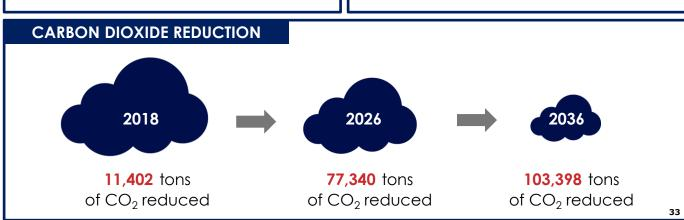
By partnering with sugar manufacturers, PTTGC will be able to ensure sustainable EV part productions from upstream to downstream



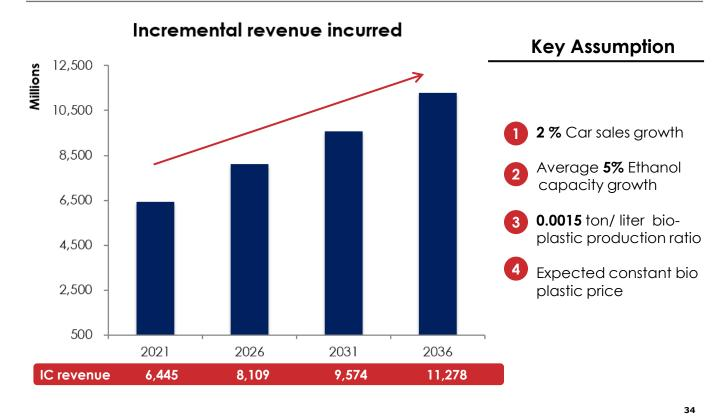
Key Impacts validate strategic success





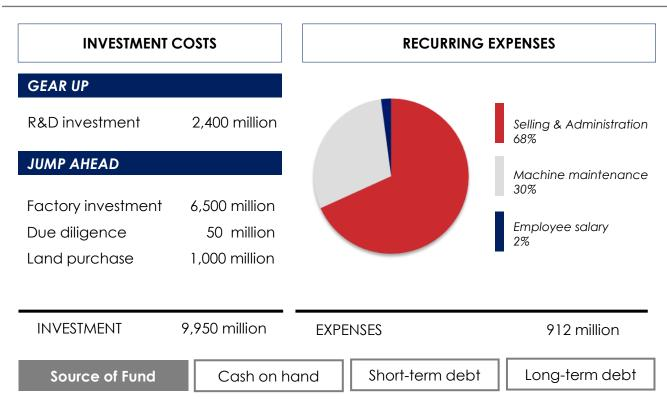


Incremental revenue is expected to reach 11.27 billion by 2036

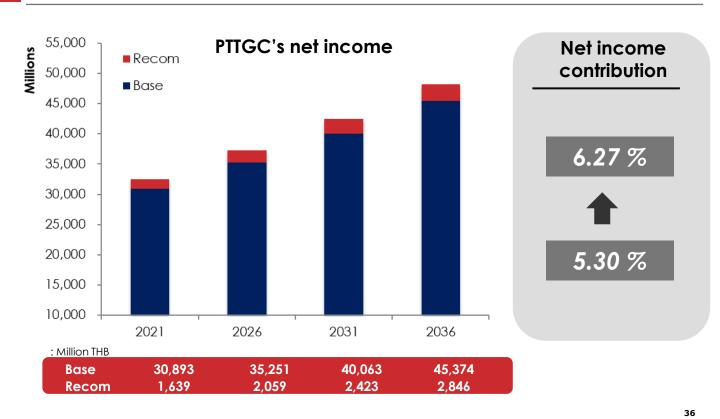


GLIDE AHEAD GEAR UP FINANCIALS

Expected total costs stand at 10.8 billion THB

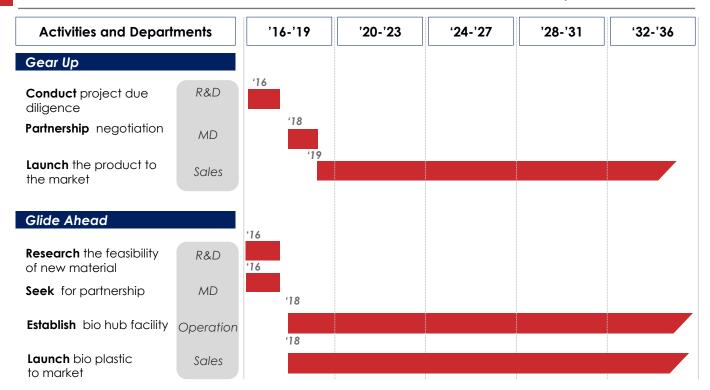


Total net income is expected to reach 48.2 billion in 20 years

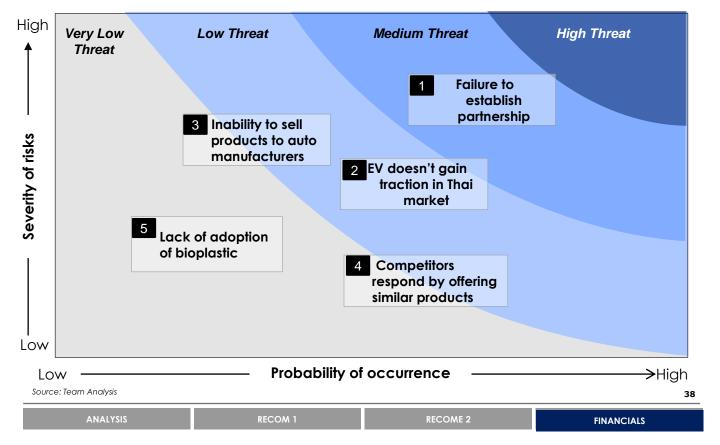


Timeline

PTTGC should follow the timeline to ensure smooth implementation



Risks are prioritized based on severity and probability of occurrence

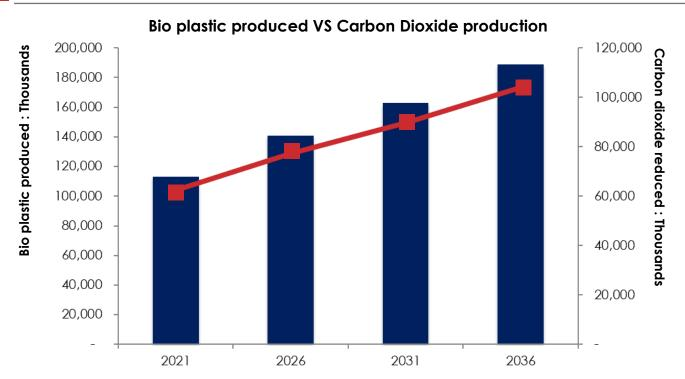


Risks have been prioritized and mitigation plan is laid out

Risk	ABILITY TO MITIGATE	MITIGATION ACTIONS
Failure to establish partnership		 Reanalyze potential partners' needs and renegotiate Consider another partner who meets the same set criteria
EV doesn't gain traction in Thai market		 Sell lightweight plastic and bioplastic materials to regular automotive companies to improve fuel efficiency instead
Inability to sell products to auto manufacturers		 Reanalyze customers' needs and modify communications
4 Competitors respond by offering similar products		 Leverage on first-mover advantage and promote indirect benefits and core values to customer
Lack of adoption of bioplastic		 Communicate the benefits of application to customers and educate them in usage
Source: Team Analysis		39

ANALYSIS RECOM 1 RECOME 2 FINANCIALS

Encouraging bio plastic will reduce carbon dioxide production



"There is a positive correlation between bioplastic production and Carbon Dioxide used"

Plastic business unit & Bio Hub will enhance country's economics

NATIONAL INCOME INCREASED

JOB CREATION



Generated income of **140 Billion THB**

from foreign and local bio plastic investment



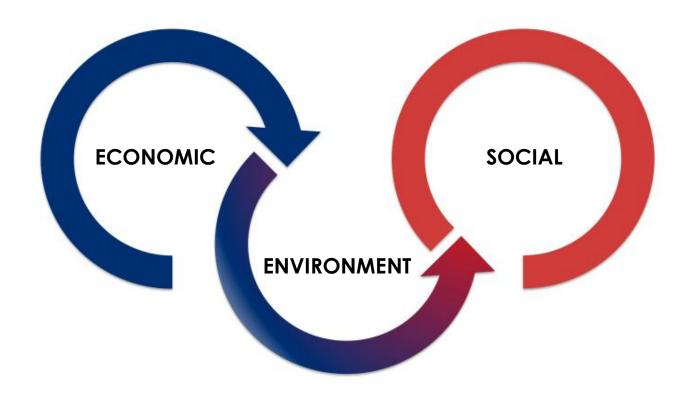
Created **28,000 Jobs**

from Bio business and plastic production industry

ANALYSIS GEAR UP GLIDE AHEAD FINANCIALS

41

PTTGC will be able to enhance value in triple bottom line





Slide Navigator

Analysis

Global EV Trend

Global EV Units

Thailand Future Outlook

<u>Threat for Refinery</u>

Opportunity for polymer, specialty, and phenol

Executive summary

Gear Up

EV Adoption Barrier

Plastic component in EV

EV Supply Chain

Strategic Partnership

Partnership with CSPH

Commercialization of material

Commercialization of material

Selling to automotive companies

Benefits from light weight plastic

Glide Ahead

Car parts come from crude oil
Synthetic Plastic VS Bioplastic
Prioritization map
Plant-based bioplastic

Financials

Key Financial Impact

Strategic partnership

Revenue forecast

Cost Breakdown

Economic Impact

<u>Timeline</u>

Risk Prioritization

Risk & Mitigation Plan

Environment Impact

Social Impact

Triple bottom line

Slide Navigator (Cont.)

BACKUP-General

Effect of driverless car on PTTGC
Tesla in Thailand
Plastic Usage in Vehicles

BACKUP-Gear Up

EV marketing campaign
Inability to promote EV
Inability to produce EV cars
EV in public transportation
EV boom in Thailand

BACKUP-Glide Ahead

Usage of Bioplastic
Value Proposition
Reason for sugar cane
Reason to enter bioplastic market
Decision Matric
Synthetic and bioplastic

BACKUP-Financials

20 year Timeline

<u>Finance- Base case projection (brief)</u>

Finance-Recom1 (brief)

Finance-Recom2 (brief)

Finance-Recom1 (Initial investment)

Finance-Recom2 (Initial Investment)

<u>Bio plastic production & Carbon Dioxide</u> reduction

CO2 emission reduction from Bio plastic

Bio plastic sellina price

Bio plastic production rate

Social Impact from Bio hub

Alternative supply

Fuel for electricity generation

Oil price effect on stock

END OF PRESENTATION

GENERAL BACKUP

Will driverless car affect PTTGC

1

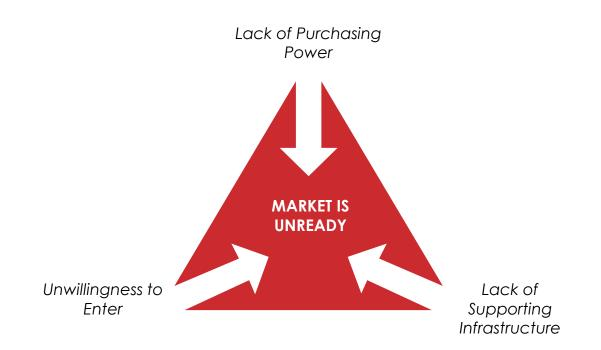
Driverless car depends on distance travel

Does not create much difference in energy consumption whether human or AI is driving

3

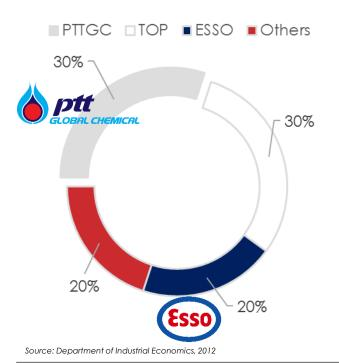
Depends on whether driverless car is an internal combustion or EV

Why don't PTTGC introduce Tesla in Thailand?



PTTGC is one of the largest petrochemical companies in Thailand

OLEFIN REFINERY MARKET



BIOPLASTIC MANUFACTURING MARKET



1 PURAC

Organic Chemistry Manufacturer, Distributor, Importer and Exporter



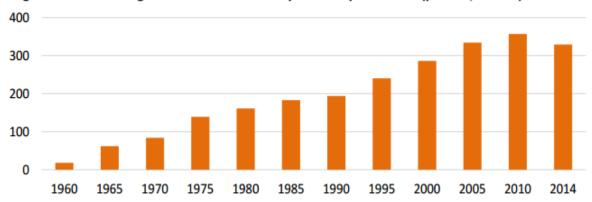
2 PTTGC

ANALYSIS GEAR UP GLIDE AHEAD FINANCIALS

50

Plastic Usage in auto vehicles has grown over the past years

Figure 2
Long-Term Trends in Light Vehicle Plastics & Polymer Composites Use (pounds/vehicle)



American Chemistry Council, 2015 51

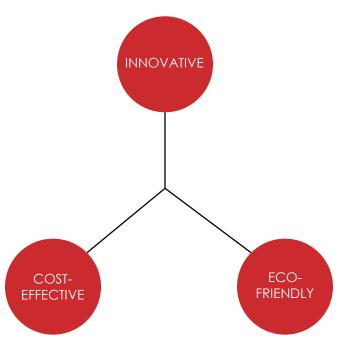
GEAR UP BACKUP

Source: Team Analysis

Marketing campaign can be used to promote EV in Thailand

CORE VALUES

EXECUTION PLAN





Storyline

Family commute around Bangkok city in an electric vehicle

Communication Channel

- Facebook, LINE, LINE TV
- Series of Viral Videos on Youtube

Why don't PTTGC promote EV?

1

PTTGC deals B2B business not B2C

2

Investment is not directly related to core business

3

This is an industry effort not PTTGC alone

GEAR UP GLIDE AHEAD FINANCIALS

Why don't PTTGC produce EV cars?

1

PTTGC is not recognized by consumers as an automotive company

2

PTTGC does not have the knowhow in automotive manufacturing ์ 3

EV
manufacturing is
not the core
competency of
PTTGC

55

Why don't PTTGC encourage EV public transportation

Lack of charging stations and infrastructure

Low ROIC

Lack of adoption by consumers

Why will EV boom in Thailand?

GOVERNMENT INTITIATIVE

OTHER BENEFITS

PHASE 1: 2016-2017

 Use 200 electric buses and develop charging facilities 1 TAX BENEFITS 0% tax on imported EV

PHASE 2: 2018-2020

•Research and develop EV batteries and establish tax incentives and legal regulations related to EV's PRIVATE INITIATIVE

Nissan hopes to enhance Thailand as the hub for producing EV in Asia

PHASE 3: 2021-2036

•Have 1.2 million EV's on the roads and 690 charging stations developed

GROWING ECO-FRIENDLY TREND

Consumers are more aware of environmental changes and crude oil effect

GLIDE AHEAD BACKUP

Bioplastic using natural feedstock

PLANT

- Cellulose can be extracted
- Include soy beans, cassava, sugar cane, corn

ANIMAL

- Horn and milk can be obtained
- Use in glue making for plastic

TREE

- Latex, amber and resin can be extracted
- Large grown trees

INSECT

- Shellac can be obtained
- Use in making polish

Source: National Institute of Chemistry, Ljubljana 2012

3:

Value Proposition for bioplastic partnership

PTTGC

SUGAR MANUFACTURER

- Obtain sustainable resource to be used as plastic feed stock
- Ability to commercialize byproduct

- Reduce reliance on crude oil which is impacted by oil price volatility
- Enhance waste management scheme

3 Lower cost of production compared to crude oil

Increase opportunity to explore new business area

Why sugar cane?

Extensive supply with production over 111.95 million tons annually

2

Low procurement cost of 970 THB per ton

3

Ability to convert by-product to Polybutylene succinate

61

Why do we enter bioplastic market?

1

Obtain sustainable resource to be used as plastic feed stock

2

Reduce reliance on crude oil which is impacted by oil price volatility

3

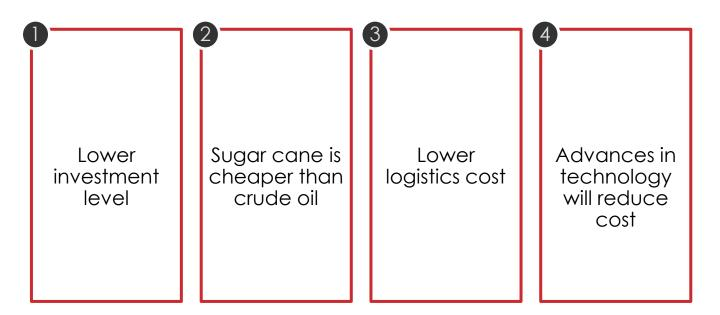
Lower cost of production compared to crude oil

Why must PTTGC use plant as a feedstock?

3=High, 1=Low

	SUSTAINAB	ILITY(40%)		SCALABILITY(60%)			
	Social Responsibility	Environ. Friendly	Availability	Profitability	Ease of Implementation		
	20%	20%	20%	20%	20%		
Tree	2	1	2	2	1		
Plants	3	3	3	3	3		
Animal	1	1	1	1	1		
Insect	1	2	1	1	2		
	SUSTAINAB	SILITY(40%)		SCALABILITY(60%)			
Score	Social Responsibility	Environ. Friendly	Availability	Profitability	Ease of Implementation	Sustain(y)	Scale(x)
Tree	0.4	0.2	0.4	0.4	0.2	0.6	1
Plants	0.6	0.6	0.6	0.6	0.6	1.2	1.8
Animal	0.2	0.2	0.2	0.2	0.2	0.4	0.6
Insect	0.2	0.4	0.2	0.2	0.4	0.6	0.8

Bioplastics will be cheaper than synthetic plastic in the long run



Source: Team Analysis 64

FINANCE BACKUP

GOVERNMENT INITIATIVE

MARKET READINESS

- PHASE 1: 2016-2017
- Use 200 electric buses and develop charging facilities

Lack of market adoption due to low purchasing power

- PHASE 2: 2018-2020
 - •Research and develop EV batteries and establish tax incentives and legal regulations related to EV's
- Lack of supporting infrastructure with only 6 charging stations currently

- PHASE 3: 2021-2036
 Have 1.2 million EV's on the roads and 690 charging stations developed
- Inability to see benefit of EV by local consumers

Base case projection

	2021	2026	2031	2036	Asuumptiom
Revenue from sale of goods and rendering of					
services	454,339,224,965	501,627,216,425	553,836,980,018	611,480,777,740	1.02
Cost of sale of goods and rendering of services	-408,905,302,468.93	-451,464,494,782.64	-498,453,282,015.90	-550,332,699,965.79	-0.9
Gross profit	45,433,922,497	50,162,721,643	55,383,698,002	61,148,077,774	
Investment income	1,255,595,297	1,255,595,297	1,255,595,297	1,255,595,297	1,255,595,297
Other income	1,522,145,991	1,522,145,991	1,522,145,991	1,522,145,991	1,522,145,991
Selling expenses	(1,363,017,675)	(1,504,881,649)	(1,661,510,940)	(1,834,442,333)	(0.003)
Administrative expenses	(10,506,788,727)	(10,506,788,727)	(10,506,788,727)	(10,506,788,727)	
Loss from impairment of assets	(843,634,963)	(843,634,963)	(843,634,963)	(843,634,963)	
Provisions for business restructuring	(746,384,347)	(746,384,347)	(746,384,347)	(746,384,347)	
Net derivative gain	2,646,141,923	2,646,972,705	2,646,946,743	2,646,947,554	
Net foreign exchange gain (loss)	-	-	-	-	
Finance costs	(5,447,582,983)	(5,447,582,983)	(5,447,582,983)	(5,447,582,983)	
Share of loss of investments in joint ventures	-	-	-	-	
Share of profit of associates	569,112,258	569,112,258	569,112,258	569,112,258	
Profit before income tax expense	32,519,509,271	37,107,275,224	42,171,596,331	47,763,045,521	
Income tax expense	(1,625,975,464)	(1,855,363,761)	(2,108,579,817)	(2,388,152,276)	(0.05)
Profit for the year	30,893,533,807	35,251,911,463	40,063,016,514	45,374,893,245	

Recommendation 1 projection

Revenue	2021	2026	2031	2036	Asuumptiom
Number of car produce	2,097,754	2,316,089	2,557,150	2,823,300	1.02
Percentage of car that used plastic	5%	6%	8%	10%	
EV car used	104,888	138,965	204,572	282,330	
Car weigt (KG)	1,050	1,050	1,050	1,050	
percentage of plastic in EV car	12%	12%	12%	12%	
Total plastic used	13,215,847	17,509,636	25,776,070	35,573,581	
PTTGc market capture	60%	70%	70%	70%	
Total plastic used	7,929,508	12,256,745	18,043,249	24,901,506	
Total plastic use from line	2,265,971	5,225,825	9,892,486	15,452,538	
Plastic bead price	45	45	45	45	45 baht/kg
Total revenue from selling plastic	101,968,715	235,162,138	445,161,881	695,364,218	
Cost					
Plastic material cost (COGS)	76,476,536	176,371,603	333,871,411	521,523,163	75%
Transaportation cost	2,039,374	4,703,243	8,903,238	13,907,284	2%
Selling and administation	2,345,280	5,408,729	10,238,723	15,993,377	2.30%
Machine maintenance	632,206	1,458,005	2,760,004	4,311,258	0.62%
Net operating profit	20,475,318	47,220,557	89,388,506	139,629,135	20.00%

Recommendation 2 projection

Revenue	2021	2026	2031	2036	Asuumptiom
Ethanol production	77,671,363	96,424,043.1	111,781,893.26		5%
Total bio plastic production					
capacity	113,271	140,618	163,015	188,979	0.0015
Total bio plastic production					
capacity (Kg)	113,270,738	140,618,396	163,015,261	188,979,366	1000
Vehicle part	5,663,537	7,030,920	8,150,763	9,448,968	5%
Body part bio plastice	79,289,516	98,432,877	114,110,683	132,285,556	70%
Other bio plastic	22,654,148	28,123,679	32,603,052	37,795,873	25%
Price for bio plastic	56,000	56,000	56,000	56,000	56000
Total bio plustic hub revenue	6,343,161,310	7,874,630,183	9,128,854,616	10,582,844,484	
Cost					
Material cost	4,507,069,397	5,595,239,184	6,486,415,725	7,519,533,585	71%
Selling & Administration	145,892,710	181,116,494	209,963,656	243,405,423	2.30%
Machine maintenance	63,431,613	78,746,302	91,288,546	105,828,445	1.00%
Employees salary	7,500,000	7,500,000	7,500,000	7,500,000	300
Net operating profit	1,619,267,590	2,012,028,204	2,333,686,689	2,706,577,031	

Recommendation 1 projection

Revenue	2016	2017	2018	2019	2020
Number of car produce	1,900,000	1,938,000	1,976,760	2,016,295	2,056,621
Percentage of car that used plastic	0.50%	1%	3%	3%	3%
EV car used	9,500	19,380	59,303	60,489	61,699
Car weigt (KG)	1,050	1,050	1,050	1,050	1,050
percentage of plastic in EV car	12%	12%	12%	12%	12%
Total plastic used	1,197,000	2,441,880	7,472,153	7,621,596	7,774,028
PTTGc market capture	10%	20%	30%	40%	50%
Total plastic used	119,700	488,376	2,241,646	3,048,638	3,887,014
Total plastic use from line	119,700	488,376	1,205,058	913,268	587,866
Plastic bead price	45	45	45	45	45
Total revenue from selling plastic	5,386,500	21,976,920	54,227,616	41,097,045	26,453,978
Cost					
Plastic material cost (COGS)	4,039,875	16,482,690	40,670,712	30,822,784	19,840,484
Transaportation cost	107,730	439,538	1,084,552	821,941	529,080
Selling and administation	123,890	505,469	1,247,235	945,232	608,442
Machine maintenance	33,396	136,257	336,211	254,802	164,015
Net operating profit	1,081,609	4,412,966	10,888,905	8,252,287	5,311,959
Initial investment					
R&D	800,000,000	800,000,000	800,000,000		
Machine adjustment	200,000,000				
deal due diligence	50,000,000				
Net profit	-1,048,918,391	-795,587,034	-789,111,095	8,252,287	5,311,9 <u>59</u>

Recommendation 2 projection

Revenue	2016	2017	2018	2019	2020
Ethanol production	67,000,000	69,010,000	71,080,300	73,212,709	75,409,090
Total bio plastic production capacity			20,732	42,707	65,983
Total bio plastic production capacity (Kg)			20,731,754	42,707,414	65,982,954
Vehicle part			1,036,588	2,135,371	3,299,148
Body part bio plastice			14,512,228	29,895,190	46,188,068
Other bio plastic			4,146,351	8,541,483	13,196,591
Price for bio plastic			56,000	56,000	56,000
Total bio plustic hub revenue			1,160,978,233	2,391,615,161	3,695,045,423
Cost					
Material cost			824,921,393	1,699,338,070	2,625,477,318
Selling & Administration			26,702,499	55,007,149	84,986,045
Machine maintenance			11,609,782	23,916,152	36,950,454
Employees salary			7,500,000	7,500,000	7,500,000
Net operating profit			290,244,558	605,853,790	940,131,606
Initial investment					
Project duediligence	25,000,000	25,000,000			
R&D	800,000,000	800,000,000	800,000,000		
Factory set up	2,000,000,000	2,000,000,000	2,500,000,000		
Machine set up	1,000,000,000				
Net profit	-3,825,000,000	-2,825,000,000	-3,009,755,442	605,853,790	940,131,606

Plastic and Bio plastic push

Plastic production	2021	2026	2031	2036
Bio plastic	5,663,537	7,030,920	8,150,763	9,448,968
Conventional plastic	2,265,971	5,225,825	9,892,486	15,452,538
CO2 reduction	2021	2026	2031	2036
Bio plastic used	113,270,738	140,618,396	163,015,261	188,979,366
Carbon dioxide saved	62,298,906	77,340,118	89,658,394	103,938,651
	1kg of plastic produc	ce	6 kş	g CO2
	1kg of bio plastic pro			g CO2
	1 kg of bio saved		3.3 kg	g CO2
	Save		55% o	f CO2

CO2 emission reduction from Bio plastic

Plastic bags and plastic bottles - CO2 emissions during their lifetime

A number of people have asked about the implications of using plastic bags on the personal carbon footprint as well as on the environment in general. There are some comparisons between paper bags and plastic bags available which clearly show that it all depends on how many times these plastic or paper bags are being used.

Littering is probably the severest problem related to plastic bags. Nevertheless let's now have a look at the carbon dioxide (CO2) emissions for the production and incineration of plastic bags.

The carbon footprint of plastic (LDPE or PET, poyethylene) is **about 6 kg CO2 per kg of plastic**. If you know the weight of your plastic bags, you can multiply it with the number of plastic bag you are using per year. Then you can easily calculate the carbon dioxide emitted by your own usage of plastic bags. See below for some background information.

Bio plastic selling price

Bioplastics Close in Price to Regular Plastic and Trader Joe's Coconut Packages

Michael Kanellos: February 24, 2009, 11:09 AM

Bioplastics are no longer the Cadillac option.

Cereplast, which makes biodegradable and compostable resins for food containers and industrial parts, has managed to reduce the cost of some of its resins so that they compete with regular petroleum-based plastics, said CEO Frederic Scheer in an interview at the Cleantech Forum in San Francisco. That's a big change from three years ago when bioplastics were more of a disposable status symbol.

Last summer, when oil was around \$100 a barrel, conventional petroleum-based resins sold for around \$1.00 per pound. Cereplast's compostable resins, which completely dissolve in landfills, sold for about \$1.05 a pound while the company's hybrid bioplastics, which mix conventional and renewable resins, sold for 85 cents a pound. Thus, hybrid bioplastics were cheaper. Where carbon credits applied, compostible plastics were too.

Now, conventional resins sell for 50 to 60 cents a pound, thanks to a drop in oil prices to \$35 to \$40 a barrel. Compostable resins are around 85 per pound, so still expensive, but the company's hybrid resins go for around 55 to 65 cents.

Bio plastic production rate

Making plastic from sugar can be just as cheap as making it from

petroleum, says Dow Chemical. The company plans to build a plant in Brazil that it says will be the world's largest facility for making polymers from plants.

The project will begin with the construction of a 240-million-liter ethanol plant, a joint venture with Mitsui, that is set to begin later this year. By the beginning of next year, Dow will finish engineering plans for facilities that will convert that ethanol into hundreds of thousands of

metric tons of polyethylene, the world's most widel

0.0015 ton/liter

The technology for converting ethanol into ethylene, the precursor for polyethylene, is not new. "The dehydration process for converting ethanol to ethylene has been known since the 1920s. The only thing that's really new here is the scale," Cirihal says. The new plant will have a polyethylene production capacity comparable to production at a petrochemical plant. Though the exact production levels aren't yet settled, they will be on the order of "what you have heard before," he says, referring to a proposed Dow project that would have made 350,000 metric tons of polyethylene from sugarcane. (That proposal relied on a partnership that ended as a result of the recession.) It will be bigger than a 200,000-ton sugarcane-to-polyethylene plant operated by Brazil-based Braskem.

Bio hub enhance social impact tremendously

The PTTGC has set the direction and strategy to be a leader in the chemicals business. Taking into account the balance in three areas: economic, social and environmental. The company is engaged in bio plastics, bio-chemical pulps by the shareholders of the company who produce bioplastics in America. And to bring such technologies to expand its production base in Asia. The country with the availability of agricultural raw materials that are used as raw materials in manufacturing. This will enhance the value of the raw materials from the agricultural sector. And raise the income of farmers in Thailand.

For today Bioplastics industry has grown significantly in the country's role in the global economy. Because consumer interest in products that are more environmentally friendly. Global demand for bioplastics will increase from the current 1 million tons per year to 3 million tons per year in 63 years, representing approximately 1% of the world's demand for plastic resins. It is expected that in the next 10-15 years Biohub project will generate total revenues over the country. 50000-140000 million baht employ over 28,000 people and reduce carbon emissions by another 227,000 tons per year.

Major alternative energy are as follow

Alternative energy production


Alternative energy	Alternative 2012	Alternative 2013	Alternative 2014	Alternative 2015	2036 Target
Solar	376.72	823.46	1,298.51	1,419.58	6,000.00
Wind	111.73	222.71	224.47	233.90	3,002.00
Biomass	1,959.95	2,320.78	2,451.82	2,726.60	5,570.00
2.06.00	193.40	265.23	311.50	372.51	1,280.00
Trash	42.72	47.48	65.72	131.68	550.00
Small hydro plant	101.75	108.80	142.01	172.12	376.00
Large hydro plant	+:	(*)		2,906.40	2,906.40
UCS	2,786.27	3,788.46	4,494.03	7,962.79	19,684.40

MUCONKO:

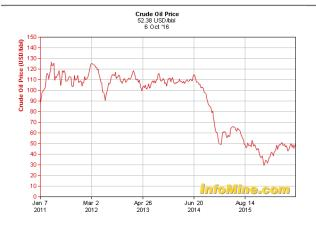
≦TCIJ

ก๊าซชิวภาพ ประกอบด้วยน้ำเสีย/ของเสีย และพักษาลังงาน ขอะ ประกอบด้วยขอะชุมชนและขอะจุดสาหกรรม พลิงน้ำขนาดให้กรูวมกำลังการพลัด ≤ 12 MW และโรงใฟฟ้าพลิงน้ำก้ายเชื่อน พลิงน้ำขนาดใหญ่เป็นกำลังการพลัดฮิดดั้งก็มือยู่แล้วในปัจจุบัน ที่มาช้อมูล: กรมพัฒนาพรังงานทดแทนและอมูรักษ์พรังงาน ข้อมูล ณ วันที่ 19 แบบชน 2559

Reasons why we do not use fuel for electricity



Effect of oil price fluctuation to the firm



PTTGC stock chart



- PTTGC stock price has a significant positive correlation with crude oil price
- Crude oil price is fluctuated and showing down trend
- Finding an alternative supply such as Bio supply could help reduce risk in supply fluctuation